The 2015-16 Budget: Governor's Criminal Justice Proposals



MAC TAYLOR • LEGISLATIVE ANALYST • FEBRUARY 2015



TABLE OF CONTENTS

Executive Summary	
Criminal Justice Budget Overview	5
California Department of Corrections and Rehabilitation	7
Overview	7
Adult Prison Population Projected to Decline and Parolee Population Projected to Remain Stable	8
CDCR Spending Since Realignment	
Americans With Disabilities Act Improvements	
Federal Receiver for Inmate Medical Services	
Judicial Branch	
Overview	
Impact of Increased Funding Proposed for Trial Court Operations	
Modifications to the IMF	
Judicial Branch Rent Increases	
Local Public Safety	27
Overview	
Funding for Law Enforcement Training	
City Law Enforcement Grants	
Department of Justice	
- Initiatives Workload	
Summary of LAO Recommendations	

EXECUTIVE SUMMARY

Overview. The Governor's budget proposes a total of \$15 billion from various fund sources for judicial and criminal justice programs in 2015-16. This is an increase of \$306 million, or 2.1 percent, above estimated expenditures for the current year. The budget includes General Fund support for judicial and criminal justice programs of \$11.9 billion in 2015-16, which is an increase of \$308 million, or 2.6 percent, over the current-year level. In this report, we assess many of the Governor's budget proposals in the judicial and criminal justice area and recommend various changes. Below, we summarize our major recommendations, and provide a complete listing of our recommendations at the end of the report.

Inmate Medical Care. The Governor's budget provides \$76.4 million from the General Fund to the federal Receiver for additional permanent staff for the recently opened California Health Care Facility (CHCF) in Stockton to ensure adequate staffing upon full activation. We note, however, an independent assessment of CHCF found that the facility requires fewer staff than proposed in the budget. Since this assessment was conducted before the facility was fully activated, it is unclear whether all the requested positions are necessary. Accordingly, we recommend approving some positions on a one-year, limited-term basis. In order to assess whether the limited-term positions are necessary on an ongoing basis, we also recommend contracting out for an updated staffing analysis for CHCF.

The budget also includes \$4.9 million from the General Fund and 30 positions to expand the Receiver's quality management efforts in 2015-16. However, given that the Receiver's current quality management section was found to be unnecessarily large by an independent assessment, we recommend rejecting the Governor's proposal.

Trial Courts. The Governor's budget includes \$109.9 million in increased General Fund support for trial court operations—\$90.1 million from a 5 percent base increase and \$19.8 million to backfill an expected decline in fine and fee revenue in 2015-16. There are no reporting requirements for, or constraints on, the use of these funds to ensure that they will be used in a manner that is consistent with legislative priorities. To help increase legislative oversight, we recommend that the Legislature (1) provide courts with its priorities for how the funds from the augmentation should be spent and (2) take steps towards establishing a comprehensive trial court assessment program, which will help the Legislature determine whether the funding provided to the courts is being used effectively.

The administration is also proposing to address a shortfall in the Improvement and Modernization Fund (IMF), which supports projects and services benefiting trial courts. This is necessary because the Judicial Council has not sufficiently reduced expenditures from the IMF to match the decline in revenues. To address the shortfall, the administration is proposing to reduce the amount of revenue transferred out of the IMF. While we recommend reducing the amount transferred out of the IMF, we also recommend that the Legislature exercise greater oversight of its expenditures by requiring the Judicial Council to report on planned expenditures from the fund and prioritizing expenditures from the fund in statute. *Funding for Local Law Enforcement Training.* The Governor proposes several changes to address shortfalls in fine and fee revenue deposited into two state funds—the Peace Officer Training Fund (POTF) and the Corrections Training Fund (CTF)—that are used to support local law enforcement training. First, the Governor proposes a traffic amnesty program to temporarily increase fine and fee revenue to the funds. The amnesty program would allow certain individuals who are delinquent in paying their fines and fees to reduce their debt by 50 percent if they pay the reduced amount in full. In addition, the administration is proposing to restructure the expenditures from the POTF and zero-base budget the POTF and CTF, as well as the other funds that are supported by the same revenue source.

Based on our analysis, we find that the Governor's proposed amnesty program is unlikely to raise the amount of revenue required to address the shortfalls in the POTF and CTF, and could potentially negatively affect future collections. In addition, we find it unlikely that the planned expenditure reductions from the POTF are achievable. Accordingly, we recommend that the Legislature: (1) reject the proposed traffic amnesty program, (2) make more targeted reductions in POTF expenditures than proposed by the Governor, (3) reduce expenditures from the CTF, and (4) approve the zero-base budgeting proposal. Given the overall decline in fine and fee revenue affecting various state funds (including the POTF and CTF), we also recommend that the Legislature consider comprehensively evaluating funds receiving fine and fee revenue and restructuring the overall process of collecting fines and fees.

CRIMINAL JUSTICE BUDGET OVERVIEW

The primary goal of California's criminal justice system is to provide public safety by deterring and preventing crime, punishing individuals who commit crime, and reintegrating criminals back into the community. The state's major criminal justice programs include the court system, the California Department of Corrections and Rehabilitation (CDCR), and the Department of Justice (DOJ). The Governor's budget proposes total expenditures of nearly \$15 billion for judicial and criminal justice programs. Below, we describe recent trends in state spending on criminal justice and provide an overview of the major changes in the Governor's proposed budget for criminal justice programs in 2015-16.

State Expenditure Trends

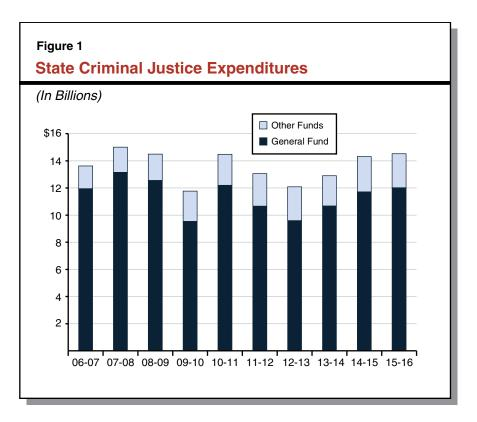
Over the past decade, total state expenditures on criminal justice programs has varied. As shown in Figure 1, criminal justice spending declined increased. As we discuss later in this report, this was largely due to additional funding for CDCR and the trial courts. For example, increased CDCR expenditures resulted from (1) increases in employee compensation costs, (2) the activation of a new health care facility, and (3) costs associated with increasing capacity to reduce prison overcrowding. During this same time period, General Fund augmentations were provided to the trial courts to partially offset reductions made in prior years.

Governor's Budget Proposal

As shown in Figure 2 (see next page), the Governor's 2015-16 budget includes a total of \$15 billion from all fund sources for judicial and criminal justice programs. This is an increase of \$306 million (2.1 percent) over the revised 2014-15 level of spending. General Fund spending is proposed to be \$11.9 billion in 2015-16, which

between 2010-11 and 2012-13. This is primarily due to two factors. First, in 2011, the state realigned various criminal justice responsibilities to the counties, including the responsibility for certain low-level felony offenders. This realignment reduced state correctional spending. Second, the judicial branchparticularly the trial courtsreceived significant one-time and ongoing General Fund reductions.

Since 2012-13, overall state spending on criminal justice programs has



represents an increase of \$308 million (2.6 percent) above the revised 2014-15 level.

Major Budget Proposals. The most significant proposals for new spending are related to CDCR and the judicial branch. For example, the Governor's budget includes \$71 million for CDCR for increases in salary and benefit costs, as well as various other augmentations related to various lawsuits against the department. Some of these augmentations include (1) \$76 million for additional staff for the CHCF in Stockton to improve inmate medical care in response to the *Plata v. Brown* case, (2) \$42 million to comply with a court order in the *Coleman v. Brown* case related to mental health care for inmates, and (3) \$36 million to activate three new infill facilities to comply with a court order to reduce prison overcrowding. These augmentations are partially offset by reduced spending elsewhere in the CDCR budget, including a \$72 million reduction for correctional relief staff (correctional staff who fill in for other correctional employees who are away on leave). In addition, the budget proposes various augmentations for the judicial branch, including \$90 million for a 5 percent General Fund augmentation for the trial courts.

Decline in Fine and Fee Revenue Collected. The Governor's budget includes a number of proposals to address a decline in the amount of fine and fee revenue allocated to various state funds. (Fine and fee revenue is collected from individuals convicted of criminal offenses, including traffic violations.) These proposals include: (1) additional General Fund resources to backfill fine and fee

Figure 2

(Dollars in Millions)

Judicial and Criminal Justice Budget Summary

	Actual	Estimated	stimated Proposed		m 2014-15
	2013-14	2014-15	2015-16	Amount	Percent
Department of Corrections and Rehabilitation	\$9,293	\$10,124	\$10,283	\$159	1.6%
General Fund ^a	9,173	9,846	10,008	162	1.6
Special and other funds	120	277	275	-3	-1.0
Judicial Branch	\$3,067	\$3,293	\$3,474	\$181	5.5%
General Fund	1,208	1,445	1,585	141	9.7
Special and other funds	1,859	1,848	1,888	40	2.2
Department of Justice	\$701	\$793	\$793	-	_
General Fund	172	201	201	_	0.2%
Special and other funds	529	593	592	-1	-0.1
Board of State and Community Corrections	\$111	\$191	\$171	-\$20	-10.3%
General Fund	44	69	81	12	17.1
Special and other funds	67	122	90	-31	-25.8
Other Departments ^b	\$229	\$248	\$234	-\$14	-5.7%
General Fund	63	62	55	-7	-12.0
Special and other funds	166	186	179	-7	-3.6
Totals, All Departments	\$13,401	\$14,648	\$14,955	\$306	2.1%
General Fund	\$10,660	\$11,623	\$11,930	\$308	2.6%
Special and other funds	2,741	3,026	3,024	-1	_

^a Does not include revenues to General Fund to offset corrections spending from the federal State Criminal Alien Assistance Program.

^b Includes Office the Inspector General, Commission on Judicial Performance, Victims Compensation and Government Claims Board, Commission on Peace Officer Standards and Training, State Public Defender, and debt service on general obligation bonds.
Nate: Detail new set table due to public between the provide the providet the provide the prov revenue that supports trial court operations, (2) structural changes to one of the judicial branch's special funds, and (3) a proposed traffic amnesty program to address immediate shortfalls in two special funds that support local law enforcement training.

Previously, such shortfalls have sometimes been addressed through increases in fines and fees. However, this may no longer be a viable solution because recent increases have generated less additional revenue than expected. As we discuss later in this report, the Legislature may want to consider taking a more comprehensive approach towards addressing this issue before other special funds receiving these revenues become insolvent. Such steps could focus on strategically increasing revenue collections, reducing expenditures from the funds that receive fine and fee revenue, or changing how the state uses and allocates fine and fee revenue entirely.

CALIFORNIA DEPARTMENT OF CORRECTIONS AND REHABILITATION

Overview

The CDCR is responsible for the incarceration of adult felons, including the provision of training, education, and health care services. As of February 4, 2015, CDCR housed about 132,000 adult inmates in the state's prison system. Most of these inmates are housed in the state's 34 prisons and 43 conservation camps. About 15,000 inmates are housed in either in-state or out-of-state contracted prisons. The department also supervises and treats about 44,000 adult parolees and is responsible for the apprehension of those parolees who commit new offenses or parole violations. In addition, about 700 juvenile offenders are housed in facilities operated by CDCR's Division of Juvenile Justice, which includes three facilities and one conservation camp.

The Governor's budget proposes total expenditures of \$10.3 billion (\$10 billion General Fund) for CDCR operations in 2015-16. Figure 3 shows the total operating expenditures estimated in the Governor's budget for the current year and proposed for the budget year. As the figure indicates, the proposed spending level is an increase of \$159 million, or about 2 percent, from the 2014-15 spending level. This increase reflects higher costs related to (1) employee compensation, (2) increased staffing for CHCF, (3) complying

Figure 3

Total Expenditures for the California Department of Corrections and Rehabilitation

	2013-14	2014-15	2015-16 _	Change From 2014-15	
	Actual	Estimated	Proposed	Amount	Percent
Prisons	\$8,195	\$8,894	\$8,949	\$55	1%
Adult parole	457	445	547	102	23
Administration	427	556	561	5	1
Juvenile institutions	176	185	183	-2	-1
Board of Parole Hearings	37	44	43	-1	-2
Totals	\$9,293	\$10,124	\$10,283	\$159	2%

with a court order regarding the way the state handles inmates with mental illnesses, and (4) the activation of new infill bed facilities located at Mule Creek and R.J. Donovan prisons. This additional spending is partially offset by reduced spending for correctional relief staff, workers' compensation, and a projected slight decrease in the prison population.

Adult Prison Population Projected to Decline and Parolee Population Projected to Remain Stable

Background

The average daily prison population is projected to be about 133,000 inmates in 2015-16, a decline of roughly 1,900 inmates (1 percent) from the estimated current-year level. This decline is largely due to an estimated reduction in the inmate population resulting from the implementation of various court-ordered population reduction measures (such as increased credit earnings for certain inmates) as well as Proposition 47, which was approved by voters in November 2014. Proposition 47 reduces penalties for certain offenders convicted of nonserious and nonviolent property and drug crimes and allows certain offenders currently serving sentences for such crimes to request that the courts resentence them to lesser terms. The reduction in new prison admissions due to Proposition 47 is offset by other factors. In particular, CDCR reports an increase in the number of offenders convicted as "second strikers." (Under the state's Three Strikes law, an offender with one previous serious or violent felony conviction who is convicted for any new felony can be sentenced to twice the term otherwise required under law for the new conviction and must serve the sentence in state prison. These particular offenders are commonly referred to as second strikers.) The department estimates that it will

receive 12,400 second strikers in 2015-16, which is an increase of 68 percent from the 2011-12 level of 7,400.

The average daily parole population is projected to remain stable at 42,000 parolees in the budget year. This is because there are factors that are projected to have offsetting influences on this population. On the one hand, the parole population is expected to continue to decline as a result of the 2011 realignment, which shifted from the state to the counties the responsibility for supervising certain offenders following their release from prison. On the other hand, this decline is completely offset by a projected increase in parolees from the implementation of court-ordered population reduction measures and Proposition 47, which will result in certain inmates being paroled early.

Governor's Proposal

As part of the Governor's January budget proposal each year, the administration requests modifications to CDCR's budget based on projected changes in the prison and parole populations in the current and budget years. The administration then adjusts these requests each spring as part of the May Revision based on updated projections of these populations. The adjustments are made both on the overall population of offenders and various subpopulations (such as inmates housed in contract facilities and sex offenders on parole). As can be seen in Figure 4, the administration proposes net increases of \$4.3 million in the current year and \$58.5 million in the budget year.

The current-year net increase in costs is primarily due to an adjustment to medical staffing levels to account for a technical error related to staffing. These costs are mostly offset by savings related to in-state contract beds due to a lowerthan-expected population housed in such beds. The budget-year net increase in costs is largely related

to (1) the activation of new infill bed facilities at Mule Creek prison in Ione and R.J. Donovan prison in San Diego, (2) a projected increase in certain populations of inmates needing mental health care, and (3) the activation of a new mental health treatment unit for condemned inmates at San Quentin prison. These increases are partially offset by a projected reduction in the inmate population.

(Dollars in Millions)			
	2014-15	2015-16	
Population Assumptions			
Prison Population—2014-15 Budget Act	135,482	135,482	
Prison Population—2015-16 Governor's Budget	134,986	133,109	
Prison Population Adjustment	-496	-2,373	
Parole Population—2014-15 Budget Act	41,874	41,874	
Parole Population 2015-16 Governor's Budget	41,874	42,003	
Parole Population Adjustments	—	129	
Budget Adjustments			
Medical staffing adjustment	\$12.4	\$10.8	
New inmate housing activations	0.9	41.0	
Inmate-related adjustments	0.1	-7.7	
Contract bed adjustments	-9.5	2.3	
Other adjustments	0.4	12.1	
Proposed Budget Adjustments	\$4.3	\$58.5	

In past years,

the population projections have included the department's estimate of what the average annual inmate population will be in each of the four fiscal years following the budget year. The department's population projections are always subject to some uncertainty because the prison population depends on several factors (such as crime rates and county sentencing practices) that are hard to predict. However, according to the administration, this year's projections are particularly uncertain due to the additional challenge of estimating the effects of Proposition 47 and other court-ordered population reduction measures. Due in part to this, CDCR has decided not to publish its estimate of the inmate population beyond 2015-16.

Proposition 47-Related Population Proposals Raise Concern

In our recent report, *The 2015-16 Budget: Implementation of Proposition 47*, we raise concerns that the administration may be underestimating the population impacts of Proposition 47 and thus overestimating the inmate population for 2015-16. In addition, we raise concerns with the administration's plan for managing the state's prison capacity following the implementation of Proposition 47. Specifically, we find that the proposed level of contract bed funding appears higher than necessary. We are also concerned that the administration has not provided the Legislature with long-term population projections, as this makes it impossible for the Legislature to make an informed decision regarding how to adjust the state's prison funding and capacity in response to Proposition 47.

LAO Recommendation

We recommend that the Legislature not approve the proposed level of contract bed funding until the department can provide additional information justifying the need for contract beds. With regard to the portions of the Governor's proposal not related to contract beds, we withhold recommendation until the May Revision. We will continue to monitor CDCR's populations, and make recommendations based on the administration's revised population projections and budget adjustments included in the May Revision. Finally, we recommend that the Legislature direct CDCR to resume its historical practice of providing long-term population projections biannually in order to assist the Legislature in determining how best to adjust prison capacity in response to Proposition 47.

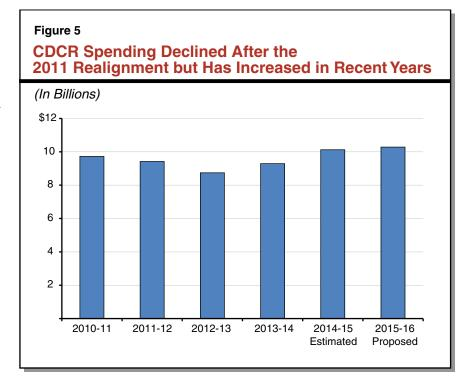
CDCR Spending Since Realignment

2011 Realignment. In 2011, the state enacted legislation that realigned responsibility for managing certain felony offenders from the state to the counties and provided counties funding to support their new responsibilities. Specifically, the 2011 realignment limited the type of offender that could be sent to state prison and parole. These changes were expected to significantly reduce the state's prison and parole populations, and create significant state savings.

CDCR Spending Initially Declined... Shortly after the implementation of the 2011 realignment, CDCR released a report (referred ...But Has Recently Increased. However, many of the reductions made to CDCR's budget have been offset by increased costs. Consequently, CDCR's budget began increasing in 2013-14 and is proposed to reach a level of \$10.3 billion in 2015-16 reflecting a \$1.6 billion increase since 2012-13. As we discuss below, this increase is driven by increased costs associated with (1) employee compensation, (2) the activation of a new prison health care facility, (3) additional prison capacity to reduce prison overcrowding, and (4) other cost drivers.

Employee Compensation. The costs to operate CDCR's prisons and supervise state parolees has been impacted by significant increases in employee compensation costs. For example, the department's contribution rate for retirement for employees in peace officer classifications, including correctional officers, has increased by roughly one-third since 2012-13. In addition, the contract approved by the state in 2013 for Bargaining Unit 6 employees—most of whom are correctional officers—included several provisions that have increased CDCR's employee compensation costs (such as a 4 percent

to as the "blueprint") on the administration's plan to reorganize various aspects of CDCR operations, facilities, and budgets. The blueprint estimated that the state would make a total of \$1.5 billion in reductions to CDCR by 2015-16 as a result of the 2011 realignment. As shown in Figure 5, expenditures for CDCR did decline following the 2011 realignment. Specifically, the department's expenditures declined by \$1 billion from 2010-11 to 2012-13—from \$9.7 billion to \$8.7 billion.



salary increase). We estimate that the above changes account for roughly \$400 million of the increase since 2012-13.

Activation of New Prison Health Care Facility. The activation of CHCF in Stockton in 2013-14 has also increased CDCR's costs. In 2006, a federal court found that CDCR was not providing a constitutional level of medical care and appointed a Receiver to take over the direct management and operation of the state's prison medical care delivery system. In order to address inadequacies in CDCR's health care infrastructure identified by the court, the Receiver developed a health care facility improvement plan which included the construction of CHCF. The Governor's 2015-16 budget includes \$295 million for the operation of CHCF.

Additional Prison Capacity. Another significant driver of CDCR's costs is the addition of prison capacity to comply with a federal court order to reduce prison overcrowding. This order was issued after the federal courts found that prison overcrowding was the primary cause of the state's inability to deliver a constitutional level of prison medical care. In response to the order, the department has added thousands of contract beds in recent years and intends to activate three new infill facilities in 2015-16. The Governor's proposed budget includes \$495 million for contract beds in 2015-16. This represents an increase of \$223 million from the 2012-13 level of \$272 million and reflects an increase of nearly 6,000 contract beds over the same time period. In addition, the Governor's budget also includes \$36 million for the activation of the three new infill facilities described above.

Other Cost Drivers. The remaining increase in CDCR's expenditures between 2012-13 and 2015-16 is due to various factors. For example, the department has incurred increased costs related to (1) lease revenue debt service, (2) the reactivation of its correctional officer academy, and (3) inmate pharmaceuticals.

Americans With Disabilities Act Improvements

Background

The federal Americans with Disabilities Act (ADA) requires all public entities to provide individuals with disabilities equal access to programs and services. In 1994, a federal court ruled in a lawsuit, *Armstrong v. Brown*, that CDCR was in violation of the ADA. The *Armstrong* court ordered the department to (1) bring its practices and institutions into compliance with the ADA and (2) ensure that disabled inmates and parolees have equal opportunity to participate in programs, services, and activities as nondisabled inmates and parolees.

In May 2014, CDCR requested \$17.5 million to perform a variety of upgrades to prisons to ensure that they meet *Armstrong* and ADA standards. That proposal noted that future funding would be necessary to upgrade additional prisons. At that time the department submitted information justifying the proposal, such as a detailed description of the proposed projects and their costs, and the Legislature approved the request as part of the 2014-15 budget.

Governor's Proposal

The administration proposes a total of \$38 million from the General Fund—\$19 million in 2015-16 and \$19 million in 2016-17—to construct ADA improvements at 14 prisons. According to the administration, different projects may be required at each facility, which could include accessible cells, chairs, ramps, and walkways, among other changes. The proposal, however, does not identify which 14 prisons will receive modifications, nor does it provide any details about the specific projects or costs associated with each prison.

Proposal Lacks Key Information and Limits Legislative Oversight

Unlike when funding was requested for ADA improvements for 2014-15, the administration's proposal for 2015-16 currently lacks sufficient information for the Legislature to evaluate it. While the administration indicates that the proposed \$19 million would support projects at 14 prisons, it has not indicated (1) which prisons will receive modifications, (2) what specific problems exist at those prisons, (3) what specific projects will be undertaken at each prison to address the associated problem, and (4) the cost of each project and potential alternatives. Moreover, according to CDCR, the department has been working with Armstrong plaintiffs to achieve compliance. Based on those discussions, the department will identify the specific projects that would be funded from this proposal. The department stated that a list of accessibility improvements is not currently available. Without this information the Legislature cannot assess whether the planned projects are the most cost-effective method of achieving ADA and Armstrong compliance.

LAO Recommendation

While we recognize the need to provide ADA accessibility in all of CDCR's prisons and be in compliance with *Armstrong* standards, we are concerned that the Governor's proposal lacks sufficient detail for the Legislature to assess whether the proposed changes are appropriate and cost-effective. As such, we recommend that the Legislature withhold action on the Governor's proposal and require CDCR to provide additional information at budget hearings to justify the request. This information should include (1) an update on CDCR's discussions with *Armstrong* plaintiffs and how such discussions impact the department's request and planned projects, (2) which prisons will receive renovations, (3) the existing problems in those prisons, (4) the specific projects that will be undertaken in each prison, and (5) the cost of each project and any alternatives that were considered. If the department does not provide this information to the Legislature, we would recommend rejecting the proposed funding. If, however, CDCR provides this information, our office will analyze it and make specific recommendations based on our analysis.

Federal Receiver for Inmate Medical Services

CHCF Staffing

Background. The CHCF in Stockton was designed to provide health care for 2,951 prison inmates with more serious mental and medical conditions. According to the Receiver, centralizing such inmates in one facility would result in a more efficient delivery of health care. The Receiver has indicated that the design of CHCF makes it unprecedented in nature. The CHCF opened in fall 2013 and was initially estimated to require \$82 million and 810 positions for clinical staffing when fully activated. However, admissions to the facility were halted soon after it opened as it immediately began experiencing problems. Specifically, the Receiver identified serious inadequacies in clinical and custody staffing, a lack of basic supplies, and infection outbreaks. The CHCF has since resumed admissions, and currently houses about 1,900 inmates.

Governor's Proposal. The Governor's budget proposes a General Fund augmentation of \$76.4 million and 714.7 additional clinical positions in 2015-16 to ensure adequate staffing upon full activation, including primary care, nursing, and support staff. (The Receiver is also seeking a supplemental appropriation to cover the partial-year cost of the proposed staffing increase in 2014-15.) If the proposed augmentation to CHCF staffing is approved, total clinical staffing costs would increase from about \$82 million annually to about \$158 million annually, and staffing levels would increase from 810 positions to 1,525 positions.

Proposal Exceeds Independent Assessment Recommendations. In January 2014, the Receiver contracted with CPS HR Consulting for an independent assessment of the clinical staffing levels at CHCF. The assessment included a review of the current CHCF staffing levels and recommendations for ongoing clinical staffing levels. As part of the review, the consulting firm conducted on-site reviews of staff responsibilities and patient records. However, during the time of these visits, CHCF was less than half-filled. In July 2014, CPS HR released a report summarizing its findings and recommendations. Specifically, the report found that the current staffing levels at CHCF are inadequate and included recommendations to increase the number of staff positions by about 600. Such an increase would cost about \$60 million annually.

As mentioned above, the Governor's proposal recommends increasing staffing by 714.7 positions, at a cost of \$76.4 million. This is about 100 positions and \$16 million more than recommended by CPS HR. According to the Receiver's office, this is due to several reasons. First, the Receiver's office notes that certain services were not included in the CPS HR analysis, such as mental health group treatment. Second, the office notes that the analysis did not account for supervisory and administrative staff, which the Receiver believes are necessary to provide adequate care. Finally, the Receiver notes that because CPS HR did not visit CHCF when it was at full capacity, the analysis did not account for issues that have arisen since the facility expanded its operations. For example, the analysis did not include staffing for a mental health unit that was

not open at the time the consulting group visited CHCF.

While the overall staffing levels proposed by the Receiver for CHCF are higher than the CPS HR recommendations, we note that the Receiver's proposal excludes some positions recommended by CPS HR. For example, the Receiver's request includes fewer certified nursing assistants than recommended by CPS HR. According to the Receiver, this is because certified nursing assistants cannot perform certain tasks like other classifications, such as licensed vocational nurses. Given the unprecedented nature of CHCF, it is difficult to assess whether deviations from the CPS HR analysis are appropriate, or whether other changes to the analysis are needed.

LAO Recommendations. Given the deficiencies in care identified at CHCF, we recommend the Legislature approve the additional clinical staffing and funding requested. However, in view of the above concerns, we recommend that only a portion of the staff be approved on an ongoing basis and the remainder on a limited-term basis. Specifically, we recommend that the Legislature approve the staffing recommended by the CPS HR staffing analysis—excluding those staff the Receiver found to be unnecessary—on an ongoing basis. This amounts to about \$52 million and 515 permanent positions. For the remaining positions not recommended by CPS HR, we recommend that the Legislature approve them on a one-year, limited-term basis because it is unclear whether all of these positions are necessary. This amounts to about \$24 million and 200 limited-term positions.

In order to assess whether the above limited-term positions are necessary on an ongoing basis and whether care can be delivered in a more efficient manner than proposed by the Receiver, we further recommend that the Legislature require the Receiver to contract for an updated staffing analysis for CHCF. This staffing analysis, which would likely cost less than \$100,000, should include (1) a review of all positions not recommended by the CPS HR analysis, and (2) whether adequate care can be delivered with fewer positions. As this analysis would be carried out after CHCF is fully activated, it would provide better information on what the ongoing staffing needs of CHCF are than the other reviews conducted to date. The results of the analysis should be provided to the Legislature in time for its consideration of the 2016-17 budget.

Valley Fever Testing

Background. Valley Fever is a disease caused by inhaling fungal spores found in the soil in many areas of California. Most people who get Valley Fever have few or no symptoms, but some individuals can experience severe symptoms similar to flu or pneumonia or even die. Once an individual has Valley Fever he or she cannot get it again. The fungal spores that can cause Valley Fever are particularly common in the areas surrounding Pleasant Valley State Prison (PVSP) in Coalinga and Avenal State Prison (ASP). Currently, about 500 inmates in California prisons have Valley Fever. More than 80 percent of these inmates are housed at ASP and PVSP. The Receiver spends about \$23 million annually for care and treatment of inmates with Valley Fever.

In April 2013, the Receiver requested assistance from the federal Centers for Disease Control and Prevention (CDC) in reducing the number of Valley Fever cases. In July 2014, the CDC recommended several options for the Receiver to consider. For example, the CDC recommended excluding from placement at ASP and PVSP inmates who do not have Valley Fever. Under this policy, inmates who test negative for Valley Fever would be excluded from placement at ASP or PVSP, while inmates who test positive would be eligible to be housed at ASP or PVSP. The rationale is that excluding inmates who test negative from placement at ASP or PVSP could eventually reduce Valley Fever cases by about 60 percent, as such exclusion would reduce their likelihood of obtaining Valley Fever.

Governor's Proposal. Accordingly, the Receiver recently spent \$5.4 million on sufficient supplies to test 90,000 inmates for Valley Fever. On January 12, 2015, the tests were administered to roughly 30,000 consenting inmates. The Receiver is seeking a supplemental appropriation in the current year to cover the costs of the medical supplies already purchased. In the future, the Receiver will administer Valley Fever skin tests to all new inmates entering the prison system who are eligible for placement at ASP and PVSP. The Receiver anticipates that savings from not treating Valley Fever in the future would offset future testing costs.

Proposal Does Not Account for Future Savings. According to the Receiver, the potential reduction in the number of inmates with Valley Fever will likely generate some medical care-related savings in 2015-16 and thereafter. However, the Governor's budget does not reflect any potential savings. Given that the Receiver spends \$23 million on Valley Fever treatment each year and the CDC estimates that its recommendations could decrease Valley Fever cases by 60 percent, the Receiver could eventually see a reduction in treatment costs of around \$14 million annually within a few years. Though the proposal indicates that savings could be used to fund ongoing testing, such testing is only estimated to cost a couple million dollars annually. In addition, the Receiver used only about one-third of testing supplies it purchased. According to the Receiver's office, they will use those tests for their ongoing testing, which would reduce the ongoing costs associated with Valley Fever in the budget year. Despite these considerations, the administration has not provided information on how any additional savings would be used.

LAO Recommendation. We do not have concerns with the Receiver having tested inmates

for Valley Fever in January of this year. However, we are concerned that the Governor's proposal does not account for all the savings associated with implementing an ongoing Valley Fever testing process. Accordingly, we recommend that the Legislature request that the Receiver report at budget hearings this spring on (1) the amount of annual savings from reductions in the number of inmates with Valley Fever and (2) how he plans to account for these savings in the budget year and on an ongoing basis. This would ensure the Legislature has sufficient oversight of the Receiver's budget, and that any savings as a result of Valley Fever testing are spent in a way that is consistent with the Legislature's priorities.

Quality Management Expansion

Background. In June 2008, the federal court approved the Receiver's "Turnaround Plan of Action" to achieve a sustainable constitutional level of medical care. The plan identified six major goals for the state's inmate medical care program, including specific objectives and actions for each goal. One of the identified goals was to implement a quality assurance and continuous improvement program to (1) track prison performance on a variety of measures (such as access to care), (2) provide some training and remedial planning (for example, developing a plan to improve access to care at a prison that is struggling to meet that goal), and (3) share best practices across prisons, among other tasks.

Currently, the quality management section within the Receiver's office has 32 positions and a budget of \$3.9 million. In addition, there are also 170 staff statewide (5 positions at each prison) who are involved in quality management activities. These staff include psychologists, managers, and program specialists who perform quality management functions as well as other responsibilities. According to the department, about 90 percent of their time is devoted to quality management activities.

Governor's Proposal. The Governor's budget proposes \$4.9 million from the General Fund and 30 positions to expand the Receiver's quality management efforts in 2015-16. Of the additional staff being requested, 20 positions are to develop quality management programs in the Receiver's new regional offices. Regional staff would be responsible for overseeing prisons located within their geographic area of responsibility. Similar to existing quality management staff, these requested staff would be responsible for tracking prison performance, identifying areas where medical care is deficient, developing performance improvement plans, and sharing best practices across prisons.

Independent Review Raised Concerns About Receiver's Quality Management Section. In 2012, the Receiver contracted with Health Management Associates (HMA) for a review of the structure of the Receiver's office. In February 2013, HMA released its analysis and recommendations. The analysis recommended several changes to the Receiver's quality management section, including reassigning many of the staff to other activities. According to HMA, the size of the quality management section in the Receiver's office far exceeded that in any other prison or health care system of a similar scale. At the time HMA found the quality management section to be overstaffed, it had 24 staff. Under the Governor's proposal, the section would have 62 staff. This does not include the 170 additional staff that spend a majority of their time on quality management activities at the state's 34 prisons.

Proposal Exceeds Community Standard. Private health insurance plans generally spend about 0.7 percent of their budget on quality management activities. Currently, the Receiver's office spends about 0.25 percent of their budget on the headquarters quality management section. However, including the prison-level quality management staff, the Receiver's office currently spends about 1.3 percent of their budget on quality management—more than double the spending of private health plans. If the Governor's proposal was approved, the Receiver's office would spend about 1.6 percent of its budget on quality management.

JUDICIAL BRANCH

Overview

Judicial Branch Budget. The judicial branch is responsible for the interpretation of law, the protection of an individual's rights, the orderly settlement of all legal disputes, and the adjudication of accusations of legal violations. The branch consists of statewide courts (the Supreme Court and Courts of Appeal), trial courts in each of the state's 58 counties, and statewide entities of the branch (the Judicial Council, Judicial Branch Facility Program, and the Habeas Corpus Resource Center). The branch receives revenues from several funding sources including the state General Fund, civil filing fees, criminal penalties and fines, county maintenance-of-effort payments, and federal grants.

Figure 6 shows total funding for the judicial branch from 2011-12 through 2015-16. Although total funding for the branch declined between 2011-12 and 2012-13—primarily due to significant reductions in the level of General Fund support—it has steadily increased since then and is proposed to increase in 2015-16 to \$3.7 billion.

As shown in Figure 7, the Governor's budget proposes \$3.5 billion from all state funds to support the judicial branch in 2015-16, an increase of \$181 million, or 5.5 percent, above the revised amount for 2014-15. (These totals do not include expenditures from local revenues or trial court *LAO Recommendation.* Given that the Receiver's quality management section was found to be unnecessarily large in an independent assessment and is already larger than the community standard, we find no compelling reason at this time to expand the Receiver's quality management staff. Thus, we recommend the Legislature reject the Governor's proposal.

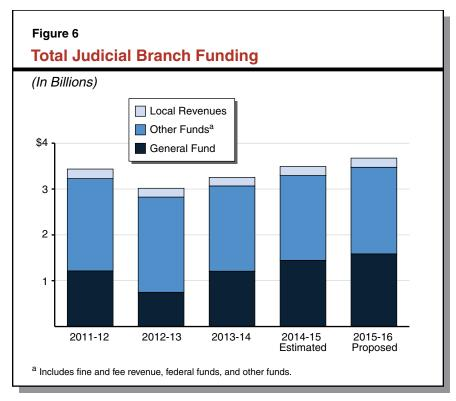
reserves.) Of the total budget proposed for the judicial branch in 2015-16, about \$1.6 billion is from the General Fund—43 percent of the total judicial branch budget. This is a net increase of \$141 million, or 9.7 percent, from the 2014-15 amount.

Trial Courts Budget. The Governor's budget for 2015-16 proposes a total of \$2.7 billion in state funds for the trial courts, including \$1.2 billion from the General Fund. This amount reflects a proposed \$179.5 million ongoing General Fund augmentation for trial courts. This increase includes:

- \$90.1 million for trial court operations, which reflects the second year of a two-year funding plan that provides a 5 percent General Fund augmentation that was initially approved as part of the 2014-15 budget.
- \$42.7 million for increased trial court health benefit and retirement costs.
- \$26.9 million in 2015-16 and \$7.6 million in 2016-17 to process resentencing petitions from offenders currently serving felony sentences for crimes that Proposition 47 (2014) reduces to misdemeanors. (In our recent report, *The 2015-16 Budget: Implementation of Proposition 47*, we

recommend that the Legislature approve the amount requested for 2015-16, but not for 2016-17 pending additional data on the actual impacts on court workload.)

\$19.8 million for trial court operations to backfill an expected decline in fine and fee revenue to the Trial Court Trust Fund (TCTF) in 2015-16. In addition, the Governor's budget proposes to make



the one-time \$30.9 million General Fund backfill provided in the 2014-15 budget ongoing. (According to the judicial branch, an additional \$11.1 million is needed to fully address the shortfall in fine and fee revenue in 2014-15. As a result, trial courts will likely use part of the General Fund base augmentation provided in 2014-15 to essentially backfill the remaining

shortfall—thereby reducing the level of resources available to increase service levels.)

Impact of Increased Funding Proposed for Trial Court Operations

As indicated above, the Governor's budget includes \$109.9 million in increased General Fund support for trial court operations—\$90.1 million

(Dollars in Millions)					
	2013-14 2014-15 2015-16		Change Fro	Change From 2015-16	
	Acutal	Estimated	Proposed	Amount	Percent
State Trial Courts	\$2,437	\$2,538	\$2,702	\$163	6.4%
Supreme Court	43	46	46		0.3
Courts of Appeal	205	216	217		0.2
Judicial Council	133	140	135	-5	-3.7
Judicial Branch Facility Program	236	339	361	22	6.6
Habeas Corpus Resource Center	13	14	14		0.1
Totals	\$3,067	\$3,293	\$3,474	\$181	5.5%

Figure 7

from a 5 percent base increase and \$19.8 million to backfill an expected decline in fine and fee revenue in 2015-16. The Governor's budget includes no constraints on the use of these funds. As we discuss below, the availability of the additional General Fund support will impact individual trial courts differently due to the continued implementation of two recently adopted policies that affect trial court operations—the Workload Allocation Funding Methodology (WAFM) and the new trial court reserves policy.

WAFM

Increased Percentage of Funding Allocated Under WAFM. In April 2013, the Judicial Council approved a new methodology-known as WAFMto allocate funding to individual trial courts based on workload instead of the historic share of statewide allocations received by each court. This reallocation of funds is intended to address historic funding inequities amongst the trial courts by redistributing funds among courts based on workload. In 2013-14, the Judicial Council began to phase in WAFM over a five-year period. Under this plan, a greater percentage of the funds used to support base operations are allocated through WAFM each year. For example, in 2015-16, the percentage of funding that will be allocated under WAFM increases from 15 percent to 30 percent, with the remaining 70 percent allocated under the old methodology. However, the judicial branch intends to allocate any augmentations provided for trial court operations (such as the \$90.1 million base increase proposed for 2015-16) based on WAFM, unless the funding is provided for a specified purpose.

Courts With Less Funding Relative to Workload Will Benefit More. Since an increasing percentage of base trial court operations funding will be allocated based on workload rather than historic shares of allocation, funding will essentially be redistributed among courts. Specifically, those courts that historically have had more funding relative to their workload will experience a reduction in their base funding. In contrast, courts with less funding relative to their workload will receive additional funding, which could lead to increased levels of service. Moreover, given that all of the proposed \$90.1 million augmentation, as well as an equal amount of base funding, will be allocated under WAFM, courts that historically have had more funding relative to their workload will benefit less from the augmentation, while other courts will benefit comparatively more.

Trial Court Reserves Policy

Restrictions on Retaining Reserves. As part of the 2012-13 budget package, the Legislature approved legislation to cap the amount of reserves (unspent funds from prior years) that could be retained by individual trial courts at 1 percent of their prior-year operating budget—approximately \$24.8 million at the beginning of 2014-15. Trial courts were previously permitted to retain unlimited reserves and use such funds to help them avoid cash-flow issues, address budget reductions and unanticipated cost increases, and plan and fund future projects. Reserves also provided individual courts with an incentive to operate more efficiently as they would be able to keep any savings that could be used for other purposes in the future. Under the reserves policy, courts are permitted to exclude from the 1 percent cap monies that can only be used for specific purposes defined in statute (such as children's waiting rooms) or were encumbered prior to the enactment of the cap. A total of \$190.5 million was excluded from the cap at the beginning of 2014-15.

In addition, a statewide reserve was also created in 2012-13, which consists of a withholding of 2 percent of the total funds appropriated for trial courts in a given year. This fund is used to address unforeseen emergencies, unanticipated expenses for existing programs, or unavoidable funding shortfalls. Any unexpended funds are distributed to the trial courts on a prorated basis at the end of the year. Under the Governor's budget, \$39.8 million would be withheld in the statewide reserve in 2015-16.

Increased Funding Could Be Used to Backfill Reserves Spending. How trial courts used their reserves in prior years could potentially impact how they will use any additional General Fund support provided in the budget year. For example, courts that used their reserves to implement changes that helped them become more cost-effective (such as by replacing aging technology or implementing new processes like electronic filing) will likely be able to use more of their augmentation for increasing services to the public. In contrast, courts that used their reserves as a one-time solution to address their budget reductions or that now need to address large one-time costs (such as replacing old case management systems) may have less funding available to increase services to the public. This is because these courts may have to use some of the increased funding to maintain existing service levels that were previously supported by their reserves.

LAO Recommendations

As discussed previously, the Governor's budget includes no constraints for the use of the proposed General Fund augmentation for trial court operations. There is also no requirement for trial courts to report on how they will use the funds. As a result, the Legislature has no assurance that the proposed funds will be used in a manner consistent with its priorities—particularly given that the funds will impact individual trial courts differently due to the continued implementation of WAFM and the new trial court reserves policy. To help increase legislative oversight, we recommend that the Legislature (1) provide courts with its priorities for how the funds from the augmentation should be spent and (2) take steps towards establishing a comprehensive trial court assessment program.

Define Legislative Funding Priorities for Use of Funds. As discussed above, the Governor's proposal to provide \$109.9 million in increased General Fund support for trial court operations reflects the continued implementation of policies enacted by the Legislature as part of the 2014-15 budget. However, we recommend that the Legislature (1) establish priorities for the use of the increased funding (such as for restoring access to court services) and (2) require that courts report on the expected use of the funds prior to allocation and on the actual use of the funds near the end of 2015-16. Such information would allow the Legislature to conduct oversight to ensure that the additional funds provided are used to meet legislative priorities.

Establish Comprehensive Trial Court Assessment Program. Currently, there is insufficient information to assess whether trial courts are using the funding provided in the annual budget effectively. This makes it difficult for the Legislature to ensure that (1) certain levels of access to court services are provided, (2) trial courts use their funding in an effective manner, and (3) funding is allocated and used consistent with legislative priorities. Thus, we recommend that the Legislature take steps towards establishing a comprehensive trial court assessment program for the trial courts. (We initially made such a recommendation in our 2011 report, Completing the Goals of Trial Court Realignment.) While the judicial branch collects some statewide information related to certain measures of trial court performance (such as the time it takes a court to process its caseload), it currently lacks a comprehensive set of measurements for which data is collected consistently on a statewide basis.

In developing these comprehensive performance measures, we recommend that the Legislature—in consultation with the judicial branch—specify in statute the specific performance measures it believes are most important and require that data be collected on such measures. For example, other states and local courts have implemented all or parts of CourTools-performance measures developed by the National Center for State Courts. (Please see the nearby box for a more detailed description of CourTools.) After specific measurements are established, the Legislature would then be able to establish a system for holding individual courts accountable for their performance relative to other courts. Such an accountability system would allow the establishment of (1) a specific benchmark that the courts would be expected to meet for each measurement and (2) steps that would be taken should the court fail to meet the benchmark over time (such as by requiring the court to adopt the practices of those courts that were successful in meeting the same performance benchmark).

A comprehensive set of performance measures would allow the Legislature to provide greater oversight over trial courts. First, the Legislature would have more information on whether courts are using their funds effectively and efficiently. The measures would also provide necessary information to help the Legislature decide whether additional resources or statutory changes are needed for the trial courts to meet the service levels it expects. Additionally, the comprehensive measures can help the Legislature ensure that trial courts balance public access to court services, efficient operations, and employee satisfaction. For example, in setting benchmarks for measuring court users' satisfaction for accessing the courts and how quickly courts process cases, the Legislature can assess whether additional funding provided to the trial courts

actually results in higher public satisfaction with the service provided by the courts.

Modifications to the IMF

Background

Two Separate Judicial Branch Funds. In 1997, the state took significant steps towards shifting responsibility for trial courts from counties to the state. For example, Chapter 850, Statutes of 1997 (AB 233, Escutia and Pringle), transferred financial responsibility for trial courts (above a fixed county share) to the state. Chapter 850 also established the following two special funds to benefit trial courts, which, as we discuss later, were consolidated in 2012.

- Judicial Administration Efficiency and • Modernization Fund. The purpose of this fund was to promote projects designed to increase access, efficiency, and effectiveness of the trial courts. Such projects included judicial or court staff education programs, technological improvements, incentives to retain experienced judges, and improvements in legal research (such as through the use of technology). The fund received monies primarily from a General Fund transfer to the judicial branch. Beginning in 2008-09, the fund received approximately \$38.7 million annually. In recent years, some of these funds were redirected to help offset reductions to the trial courts.
- *Trial Court Improvement Fund.* The purpose of this fund was to support various projects approved by the Judicial Council. The fund received monies from (1) fine and fee revenue from criminal cases and (2) a transfer of 1 percent of the amount appropriated to support trial

court operations from the TCTF. (The TCTF provides most of the funding to support trial court operations.) While the Judicial Council had significant flexibility regarding the expenditure of monies in the fund, some of the monies were restricted for specified uses. For example, a portion of the fine and fee revenues had to be used for the development of automated administrative systems (such as accounting, data collection, or case processing systems). State law also required that some of these funds be redirected back for allocation to trial courts for court operations.

While the Legislature would appropriate a set amount of funding from the Judicial Administration Efficiency and Modernization Fund

CourTools Performance Measures

CourTools is a series of performance measures developed by the National Center for State Courts (NCSC)—an independent, nonprofit organization that provides research, information, training, and consulting to help courts administer justice in a cost-effective manner. CourTools offers trial courts a series of ten performance measures that were developed by applying best practices from performance measurement systems used in the public and private sectors to the judicial branch. These measures are designed to provide court administrators, policymakers, and members of the public with indicators to determine if trial courts are achieving operational goals (such as access to the courts, perceptions of fairness, timeliness in processing workload, and managerial effectiveness). The NCSC also provides detailed step-by-step implementation guides that include detailed templates for capturing information for the implementation of CourTools.

Specifically, CourTools measures:

- User and Employee Satisfaction. CourTools measures capture (1) court users' opinions about their ability to access court services as well as their perceptions about how fairly or respectfully they were treated and (2) court employees' opinions about their satisfaction with their work environment and their relationship with management.
- *Court Performance*. CourTools also measures courts performance by tracking: (1) how quickly courts process and resolve incoming caseloads, (2) the percentage of cases that are processed within established time frames, (3) the number of days that have passed since a case was filed, and (4) the number of times cases that are ultimately resolved by a trial were scheduled for trial.
- Administrative Efficiency. CourTools measures the administrative efficiency of trial courts. Specifically, it measures: (1) the ability of the court to retrieve case files within certain established time frames and that such files meet standards for completeness and accuracy, (2) the ability of courts to collect and distribute payments to address monetary penalties, (3) how effectively courts manage the number of jurors called to report for services, and (4) the average cost of processing a single case by case type.

and the Trial Court Improvement Fund each year in the annual state budget, Judicial Council was responsible for approving and allocating monies to specific projects or programs. Accordingly, the Legislature's role in determining how the funds were used was limited.

Two Funds Merged Into New IMF. Chapter 41, Statutes of 2012 (SB 1012, Committee on Budget and Fiscal Review), merged the Judicial Administration Efficiency and Modernization Fund with the Trial Court Improvement Fund into the new IMF. While there are some differences between the IMF and the previous two funds, there are many similarities.

- *Revenues.* The IMF retained all sources of revenue associated with the two prior funds, such as fines and fees from criminal cases.
- *Fund Transfers.* As discussed above, various monies were required to be transferred into and out of the two funds. The IMF maintains these various transfers. For example, the IMF is required to annually transfer a portion of its revenues to the TCTF.
- *Expenditures.* While the Legislature appropriates a total amount of funding from the IMF in the state budget, the Judicial Council generally has even more discretion in how the funds are allocated to specific projects and activities than previously. Except for a couple requirements (such as one that requires a certain portion of the fine and fee revenue be used for the development of automated administrative systems), none of the statutory purposes that applied to the two previous funds (such as to improve legal research through the use of technology)

currently apply to the IMF. The judicial branch is only required to provide an annual report to the Legislature on the expenditures from the IMF.

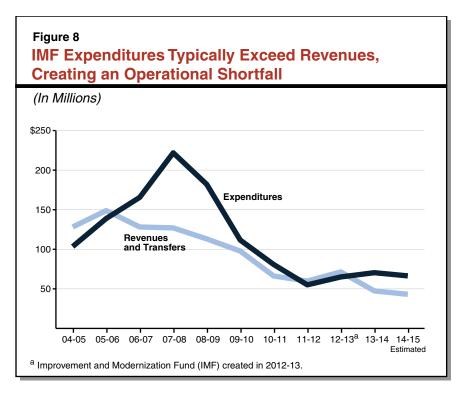
IMF Struggles to Remain Solvent

Persistent Operational Shortfalls. Prior to the establishment of the IMF in 2012-13, the combined revenues and transfers of the prior two funds generally did not cover their expenditures, as shown in Figure 8. Upon the consolidation of the two funds into the IMF in 2012-13, these shortfalls continued, steadily reducing the IMF's fund balance. In the current year, the IMF is estimated to have combined revenues and transfers of approximately \$43 million and expenditures of approximately \$66 million. This will largely deplete the IMF fund balance, which will be \$3 million going into 2015-16. As we discuss below, these shortfalls in the IMF result from (1) declines in fine and fee revenue deposited into the IMF and (2) spending decisions made by Judicial Council that did not fully reflect the decline in revenue.

Decline in Fine and Fee Revenue. During court proceedings, trial courts typically levy a monetary punishment—consisting of fines, fees, penalty surcharges, assessments, and restitution upon individuals convicted of criminal offenses (including traffic violations). When partial payments are collected from an individual, state law specifies the priority order in which the partial payments are to be allocated to various state and local funds. In cases where full payment is not made, funds that are a lower priority (such as the IMF) receive less revenue than those funds that are a higher priority (such as victim restitution or reimbursement for certain collection activities).

As shown in Figure 9, fine and fee revenues deposited in the IMF and its predecessor funds peaked at \$88 million in 2006-07 and steadily declined since to an estimated \$38 million in

2014-15—a drop of 57 percent. The specific causes of this decline are likely due to two reasons. First, there may have been a reduction in collections of the fine and fee revenues allocated to the IMF. For example, law enforcement could be writing fewer tickets for traffic violations or judges may be waiving more fines and fees-thereby reducing the amount of debt available for collection. Second, even if the total amount of fine and fee collections had remained the same, state and local funds that are a higher priority in the distribution of fine and fee



payments may have been receiving an increased share of the revenue compared to the IMF.

Judicial Council Authorized More Expenditures Than Available Revenues. As

discussed above, state law authorizes Iudicial Council to allocate funds from the IMF, as well as its predecessor funds, to specific projects and programs with very little legislative oversight. Once annual revenue into the IMF began declining, the Judicial Council struggled to reduce expenditures to match the amount of available resources. Although the council took some steps to address the operational shortfalls by eliminating or reducing funding for certain projects, or shifting projects to other

Figure 9 **Decline in Fine and** Fee Revenue to the IMF Since 2006-07 (In Millions) \$100 90 80 70 60 50 40 30 20 10 06-07 07-08 08-09 09-10 10-11 11-12 12-13^a 13-14 14-15 04-05 05-06 ^a Improvement and Modernization Fund (IMF) created in 2012-13.

fund sources, it continued to authorize funding for projects and services in excess of available resources. As shown in Figure 10 (see next page), funding is provided to a wide array of one-time and ongoing projects and services. For example, in 2013-14, the IMF supported nearly 60 one-time and ongoing projects or services totaling approximately \$70 million.

Governor's Proposal

To help address the immediate insolvency of the IMF, the Governor's budget proposes to end an annual \$20 million transfer from the IMF to the TCTF that was first approved as part of the 2011-12 budget package to help offset trial court budget reductions. This would provide the IMF with additional resources beginning in 2015-16. (We note that the Governor's budget does not propose backfilling the \$20 million reduction to the

TCTF.) In addition, the budget proposes shifting \$6.3 million in costs for supporting the California Case Management System Version 3 (CCMS V3) from the TCTF to the IMF. (The CCMS V3 is a civil, small claims, probate, and mental health case management system currently used by five trial courts.) This means that \$6.3 million of the additional resources freed by the terminated TCTF transfer will be used to address these added costs. Thus, the Governor's proposal would result in a net increase of \$13.7 million in IMF resources.

LAO Recommendations

Increase Legislative Control of IMF Expenditures. The Governor's proposal is a step in the right direction because it helps address the short-term insolvency of the IMF. Specifically, it frees up additional resources in the IMF to help address the operational shortfall in 2015-16. Under the Governor's proposal, the judicial branch would be required to reduce expenditures by an estimated \$13 million to maintain solvency of the IMF in 2015-16. To help ensure that the expenditures from the IMF are more closely aligned to available revenues, we recommend that the Legislature provide greater oversight and direction over such expenditures. As discussed earlier, the Legislature currently authorizes Judicial Council to make all decisions on the projects funded by the IMF and only receives an annual report on expenditures once the fiscal



year is complete. At a minimum, we recommend the Legislature require the judicial branch to provide a spending plan for the use of IMF monies *prior* to appropriation of the total amount of IMF funds in the annual state budget. This would provide the Legislature with an opportunity to review the proposed expenditures from the fund and determine the extent to which they are aligned to its priorities and the expected revenue to the IMF in the budget year.

In order to provide upfront guidance to the Judicial Council regarding expenditures from the IMF, we further recommend that the Legislature identify its priorities for use of the IMF in statute, such as by placing statutory limits on how the fund can be used. In developing priorities for the IMF, we recommend the Legislature consider the following questions.

- What Is the Purpose of the IMF? A key ٠ question for the Legislature to consider is what the purpose of the IMF is, particularly since there generally are few restrictions on how the funds can be used. Given recent changes in the way trial courts are funded, the Legislature could choose to redefine what projects and programs should be supported by the IMF. For example, the cap on the amount of reserves that courts are allowed to maintain significantly limits the ability of trial courts to plan and fund limited-term projects to help themselves operate more efficiently, support additional workload, or provide greater access to court services. The Legislature could prioritize the use of the IMF for these types of projects.
- Should Projects Support Ongoing Expenditures? Given the steady decline of fine and fee revenue deposited into the IMF, the Legislature may want the

judicial branch to focus on one-time (versus ongoing) expenditures. Supporting a greater proportion of one-time expenditures would provide the Judicial Council with a funding cushion that would help them more easily reduce expenditures to match unexpected fluctuations in revenues. Additionally, the Legislature could encourage the judicial branch to focus on one-time projects that specifically help trial courts operate more efficiently. To the extent that such projects replace existing programs or systems, trial courts can use those existing monies to support the ongoing costs of the new programs or systems instead.

Modify Governor's Proposal. We recommend not approving the proposal to support CCMS V3 from the IMF as this proposal does not help address the immediate insolvency of the IMF. Instead, we recommend that the Legislature wait to decide whether to support CCMS V3 from the IMF until it decides how to better control judicial branch expenditures from the fund. As such, we recommend that the Legislature modify the administration's proposal by approving a reduction in the annual transfer out of the IMF of \$13.7 million—from \$20 million to \$6.3 million. This reduced transfer would help the judicial branch partially address the immediate insolvency of the IMF.

Judicial Branch Rent Increases

Background

State law requires the Director of the Department of General Services (DGS) to negotiate and execute leases for space on behalf of nearly all state departments, unless specifically authorized otherwise. The Director of DGS is also required to notify the Legislature at least 30 days before executing a lease on behalf of a state agency if the lease crosses certain thresholds. Specifically, such notification is required if the firm lease period is five years or more and requires an annual rent of more than \$10,000. Upon execution of the lease, annual increases in rent are generally treated as workload adjustments in the annual state budget process. As a result, departments are not required to submit a request to the Legislature specifically to receive additional funds for such increases.

In contrast, Judicial Council negotiates and executes its own leases without state input. Additionally, state law includes no requirements for the judicial branch to notify or report to DGS or the Legislature prior to executing leases. Increased funding to address annual rental increases for the judicial branch's statewide entities—the Supreme Court, the Courts of Appeal, Judicial Council, and the Judicial Council Facility Program—are requested in the annual budget process. Currently, the judicial branch has 26 leases for its statewide entities.

Governor's Proposal

The Governor's budget proposes a \$934,000 General Fund augmentation to cover increases in rent for statewide judicial entities that initially occurred in 2014-15. (The judicial branch absorbed these increased costs in 2014-15.) In addition, the Governor intends to address future rent increases as baseline adjustments in workload instead of as a requested change presented to the Legislature.

Funding Justified, but Plan for Future Eliminates Legislative Oversight

Proposed Funding for Rent Increase Appropriate. The Governor's proposed augmentation would address annual inflationary increases that are standard requirements in most leases. If the additional funding is not provided, the statewide judicial branch entities would be required to absorb these costs as they are in the current year. This would be particularly difficult for the Supreme Court and the Courts of Appeal to do without impacting their workload, as most of their funding is used for staff salaries. According to the judicial branch, the statewide entities held positions vacant, delayed entering into contracts, and delayed purchasing equipment in order to redirect funds to address their rental increases in 2014-15.

Workload Adjustments for Increased Rent **Removes Legislative Oversight.** On the one hand, the provision of annual rent increases as a workload adjustment to the judicial branch budget merits consideration. Such a change would treat judicial branch statewide entities in a similar manner as other state departments who have their rental increases reflected as workload budget adjustments. However, unlike certain leases for other state departments and agencies, the Legislature currently receives no notification and opportunity to review leases before execution by the judicial branch. Instead, the Legislature only maintains oversight of judicial branch leases through its approval of a budget change proposal in the annual budget process. Providing funding as a workload adjustment would effectively remove legislative oversight of judicial branch lease costs, as the branch is not subject to any of the state's existing notification or reporting requirements for leases. Because the state is responsible for providing funding for such increased costs, it should maintain oversight of judicial branch leases.

LAO Recommendations

We recommend that the Legislature approve the Governor's proposed \$934,000 General Fund augmentation to address increased state judiciary rental costs. However, to ensure continued legislative oversight when the administration treats future rental increases as workload adjustments, we also recommend the Legislature approve statutory language to require the judicial branch to follow the same notification requirements for leases currently required of DGS. This would enable continued

LOCAL PUBLIC SAFETY

Overview

The state works closely with local public safety agencies in several ways to create a cohesive criminal justice system. First, the state establishes the body of laws that define crimes and specify punishments for such crimes. Local governments are generally responsible for enforcing these state laws. For example, cities and counties fund the police and sheriff departments that arrest individuals for violating state law. In addition, state and local agencies each have certain responsibilities for managing the population of offenders who violate the law and enter the correctional system.

While the state has historically had a significant role in managing the correctional population, the state's role in policing communities is more limited. The majority of funding for local police activities comes from the local level. Accordingly, most decisions about how to administer police services are also made at the local level. The state's role in local police activities has generally been to establish standards for the selection and training of peace officers. Specifically, the Commission on Peace Officer Standards and Training (POST) sets minimum selection and training standards for California law enforcement, develops and runs training programs, and reimburses local law enforcement for training. In addition, the Board of State and Community Corrections (BSCC) operates the Standards and Training for Local Corrections Program, which includes developing minimum standards for local correctional officer selection and training, certifying training courses for correctional staff, and reimbursing local

legislative oversight of judicial branch leases and subject the branch to the same level of oversight as most state departments.

correctional agencies for certain costs associated with the training and standards. The state also provides grant funding for various purposes and a limited amount of operational assistance.

Governor's Budget Raises Questions About the State Role in Funding Local Law Enforcement. The Governor's budget includes a couple of proposals related to local law enforcement that raise questions about what the state's role should be in funding these activities. As discussed below, the budget proposes to reduce the number of state staff at POST. At the same time, the budget proposes to increase state payments made directly to local law enforcement agencies, primarily city police. Given the limited amount of funding the state provides to local law enforcement-particularly relative to the total spent on local law enforcement from all fund sources-the Legislature may want to consider whether the state should consider focusing its limited dollars on state-level priorities and responsibilities. For example, the Legislature might determine that the state's primary role in local law enforcement should be to provide standards and training to ensure that peace officers receive consistent and high-quality training. We discuss the proposals and our recommendations related to them in greater detail below.

Funding for Law Enforcement Training

The Governor's budget seeks to address the immediate insolvency of two special funds—the Peace Officers' Training Fund (POTF) and the Corrections Training Fund (CTF)—that support training for local law enforcement. Both funds primarily receive revenue from fines and fees assessed by the trial courts on individuals convicted of criminal offenses. To address the shortfall in the two funds, the administration proposes: (1) a traffic amnesty program to temporarily increase the amount of fine and fee revenue that is collected and distributed to the funds and (2) restructuring the expenditures from POTF. Below, we discuss and provide recommendations for each of these proposals.

Background

Court-Ordered Debt. During court proceedings, trial courts typically levy a monetary punishment upon individuals convicted of traffic violations or other criminal offenses. All fines and fees, forfeitures, penalty surcharges, assessments, and restitution assessed by the trial courts is known as court-ordered debt—meaning the total amount of debt that an individual owes the court. As shown in Figure 11, state law sets a base fine for each fees will be distributed among various state and local funds—such as the State Court Facilities Construction Fund, county general funds, and POTF. We note that many of these funds have experienced a decline in fine and fee revenue in recent years. At the end of 2011-12, an estimated \$10.2 billion in total court-ordered debt remained outstanding. However, the cost of collecting much of this debt likely exceeds the amount owed.

State Penalty Fund (SPF). One charge added to the base fine for a traffic violation or criminal offense is the state penalty assessment. Specifically, state law requires that a \$10 penalty assessment be added for every \$10 of the base fine. For example, if the base fine for a traffic misdemeanor is \$390, an additional \$390 will be added as a penalty assessment to the overall amount owed by an offender. State law requires that 70 percent of state penalty assessment revenues be deposited into the SPF. (The remaining 30 percent is deposited into county general funds.) As shown in Figure 12, revenue into the SPF peaked in 2008-09 at

traffic or criminal offense and requires the court to add certain charges (such as a state penalty assessment) to the base fine. Individuals satisfy such debt obligations by making payments to collection programs.

State law specifies the order in which the payments collected from an individual debtor are to be used to satisfy the various charges added to the base fine. Additionally, state law further specifies how each of the various fines, assessments, and

Figure 11			
Examples of Total Obligation Owed for Traffic Violations			
As of February 1, 2015			
	Failure to Stop at Stop Sign ^a (Infraction)	Driving Under Influence of Alcohol/Drugs ^a (Misdemeanor)	
Base Fine	\$35	\$390	
State Surcharge	7	78	
State Penalty Assessment	40	390	
County Penalty Assessment	28	273	
Court Construction Penalty Assessment	20	195	
DNA Identification Fund Penalty Assessment	20	195	
EMS Penalty Assessment	8	78	
EMAT Penalty Assessment	4	4	
Court Operations Fee	40	40	
Conviction Assessment Fee	35	30	
Night Court Fee	1	1	
Totals	\$238	\$1,674	
^a These examples show the total obligation owed for a selec on the specific violation and other factors, additional county EMS = Emergency Medical Services and EMAT = Emerge	/ or state assessmer	its may apply.	

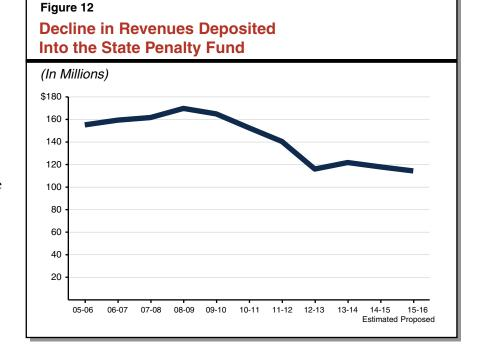
\$170 million and has steadily declined since.Total revenue deposited into the SPF in 2015-16 is expected to be \$114 million—a decline of nearly 33 percent since 2008-09.

As shown in Figure 13 (see next page), the amount deposited into the SPF is then split among nine other state funds with each receiving a certain percentage under state law. (These funds can also receive revenues from other sources.) These funds support various state and local programs including the state's victim compensation program (Restitution Fund), programs for state and local law enforcement (POTF and CTF), and programs for disabled individuals (Traumatic Brain Injury Fund). Thus, a decline in the total amount deposited into the SPF also results in a similar decline in revenue for these funds.

Operating Shortfalls in Both POTF and CTF. The Governor's budget proposes \$55 million from the POTF for POST in 2015-16, which is the primary funding source for POST. As shown in Figure 14 (see page 31), expenditures have exceeded combined revenues and transfers from the POTF

certain reimbursements (such as for overtime and travel), limiting the number of training courses provided through contracts, and postponing some workshops. In addition, the Legislature provided a one-time transfer of \$3.2 million from the General Fund to POST in 2014-15 to partially offset the reduction in revenues from the POTF. Despite these efforts, expenditures from POTF are projected to exceed revenues in the current year by about \$10 million. Absent corrective action, the fund will have a shortfall of similar size in 2015-16 and will become insolvent. In order to better address the imbalance between revenues and expenditures in the POTF, the Legislature required the administration to submit a report by February 1, 2015 providing options to address the shortfall. The report provided by the administration identifies three options for maintaining solvency in the POTF: (1) reducing the number of training courses provided through contracts, (2) reevaluating the training reimbursement structure, and (3) providing General Fund support to maintain POST's expenditure levels.

since 2007-08, creating an operational shortfall in the fund. For several years, a significant fund balance in the POTF was used to address the fund's operating shortfall. However, in 2014-15 the fund balance was projected to be too low to continue this practice. In order to partially address the funding imbalance, POST implemented \$8.6 million in reductions to the local assistance provided to law enforcement agencies near the end of 2013-14. This included suspending

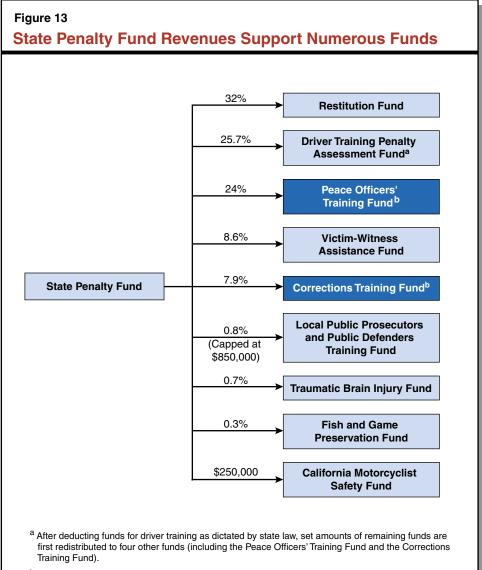


The Governor's 2015-16 budget provides a total of \$23 million from the CTF to BSCC for the Standards and Training for Local Corrections Program. In recent years, expenditures from the CTF have exceeded the revenues into the fund. This shortfall has not been addressed and as a result, the fund balance of the CTF has declined in recent years. Absent corrective action, this shortfall of about \$4 million will result in insolvency for the CTF in 2015-16. a one-time, six-month amnesty program that was implemented in 2012. Under the 2012 program, individuals received a 50 percent reduction in the total amount of court-ordered debt they owed for traffic infractions and specified traffic misdemeanors (upon agreement of the court and county) if they met certain eligibility criteria and paid the reduced amount in full. Revenue collected from this particular amnesty program was distributed in accordance with existing state law. As part of an evaluation of the 2012 amnesty program, collection programs reported that \$1.9 billion

Governor's Proposals

To address the shortfall in the POTF and CTF, the administration proposes: (1) a traffic amnesty program to temporarily increase the amount of fine and fee revenue that is collected and distributed to the funds. (2) restructuring the expenditures from the POTF, and (3) zero-base budgeting programs funded from the SPF, which supports the POTF and CTF.

Traffic Amnesty Program. The Governor's budget proposes the authorization of an 18-month traffic amnesty program for delinquent debt. The proposal is similar to



^b Funds directly addressed by Governor's proposal.

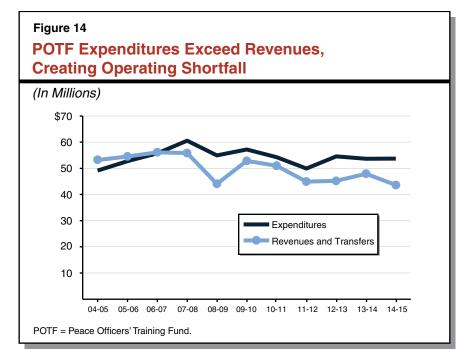
worth of debt was eligible for the program. Programs collected \$14.9 million but retained \$2.6 million to cover their operating costs—leaving \$12.3 million available for distribution to state and local funds. The evaluation also reported that only 38 percent of collection programs stated that they would support a future amnesty program.

The Governor's proposed amnesty program would use the same eligibility and operational criteria that were used in the 2012 amnesty program. Accordingly, individuals would receive a 50 percent reduction in the total amount of court-ordered debt owed for traffic infractions and certain traffic misdemeanors as long as the debt was assessed and the individual made no payments prior to January 1, 2013. Collection programs would be authorized to recover most of their operational costs for administering the program. Revenues collected in the amnesty program would be distributed to various state and local funds in accordance with state law-except for the revenue deposited into the SPF. Instead of distributing it amongst the nine funds supported by the SPF, the Governor proposes depositing all

only two funds—82.2 percent to the POTF and 17.8 percent to the CTF—in order to address their immediate insolvency. The Governor's budget assumes that about \$150 million of courtordered debt revenue will be collected in total through the amnesty program. The SPF would receive \$12 million of this amnesty revenue with \$9.9 million going to the POTF and \$2.1 million going to the CTF.

SPF amnesty revenue into

Restructure POTF Expenditures. The Governor also proposes to restructure expenditures from the POTF. First, the administration proposes to reduce POTF expenditures through a \$5.3 million reduction to POST's administrative budget. This would be achieved through the elimination of 37 positions at POST (a 30 percent staffing reduction). The administration has not provided details on the types of positions that would be eliminated or the associated impacts to the services provided by POST. According to the administration, such details will be provided to the Legislature later in the budget process. Despite the ongoing shortfall in the POTF, the Governor actually proposes an \$8.6 million increase in POST expenditures on local law enforcement training from the POTF in 2015-16. This increase would restore reductions made previously to training provided by contractors, certain reimbursements, and some workshops. The reduction in POST's administrative budget and the increase in training expenditures would result in a net increase of expenditures from the POTF in 2015-16. Under the administration's plan, total expenditures from the



POTF would exceed revenues by \$3.5 million in 2015-16, despite the assumed \$9.9 million increase in revenues associated with the traffic amnesty. Under the Governor's plan, this shortfall would be addressed by further reducing the balance of the POTF. Unlike for the POTF, the Governor's budget does not propose changes to the expenditures from the CTF. Under the Governor's plan, the CTF would have a shortfall of about \$2 million (despite the assumed \$2.1 million increase in revenue) which would be addressed by reducing the balance of the fund.

Zero-Base Budget Programs Funded by SPF. To address the steady decline in revenue deposited into the SPF, the Governor's budget proposes to zero-base budget all expenditures from the SPF—including expenditures on POST and BSCC programs. This analysis would examine how the programs are using their share of SPF revenue. The administration has not indicated when this analysis would be complete or how it proposes using the results of the analysis.

Amnesty Program Ineffective Solution to Address Shortfalls

Based on our analysis, we find that the Governor's proposed amnesty program is not an effective solution for addressing the operating shortfalls of both the POTF and CTF. The proposed program could also potentially negatively affect future collections. We describe our concerns in greater detail below.

Revenue Estimates Appear Too High. Based on the experience of the 2012 amnesty program, we believe that the administration's revenue estimates for the proposed amnesty program are too high. As discussed earlier, the 2012 program generated \$12.3 million in total amnesty revenue for distribution to various state and local funds. Of this amount, approximately \$1 million was ultimately deposited into the SPF for distribution to POTF,

CTF, and other funds. To meet the Governor's collection target of approximately \$150 million in total amnesty revenue-the amount necessary to generate \$12 million for the SPF-collection programs would need to collect nearly 12 times more than was previously collected. We find it unlikely that collection programs would be able to improve their performance to such a drastic degree for several reasons. First, the proposed program's only major difference from the 2012 amnesty program is that it would operate for 18 months rather than 6 months. Assuming that the proposed program generated revenue at the same rate as the 2012 amnesty program, it would only result in about \$37 million in additional revenue (compared to the \$150 million assumed by the Governor). This would result in \$3 million being deposited into the SPF—only about a quarter of the amount assumed by the administration. As a result, the POTF would only receive about \$2.5 million (rather than the \$9.9 million assumed) and the CTF would only receive about \$500,000 (rather than the \$2.1 million assumed).

Second, the proposed amnesty program may have difficulties generating revenue at the same rate as the 2012 amnesty program. This is because a portion of the debt included in the proposed program was likely eligible under the 2012 program, but was not collected at that time, making it questionable whether it would be collected now. Moreover, collection programs may be reluctant to actively pursue debt in the proposed amnesty program since they may not collect sufficient revenue to justify the cost of collection activities. As mentioned above, only 38 percent of collection programs stated that they would support a future amnesty program. As a result, it is possible that the POTF and CTF may receive even less revenue than the \$3 million mentioned above. Accordingly, it is likely that both of these funds will still face insolvency in 2015-16 under the proposal.

Provides Only Short-Term Benefits for POTF and CTF. As we discussed above, we believe that the Governor's revenue projections from the amnesty program are too high and that the POTF and CTF will face shortfalls in the budget year despite the proposed amnesty program. However, even if revenue collection is higher than we estimate, the revenues from the amnesty program are one-time in nature and would no longer be available once the program ends in December 2016. Thus, the POTF and CTF would likely once again face a shortfall in 2016-17.

Potential Negative Impacts on Future Collections. Offering a new traffic amnesty program within four years of the last amnesty program may reduce future court-ordered debt collections. Amnesty programs are most successful when they are offered rarely so that individuals view them as a unique opportunity to resolve their debt and avoid actions that collection programs use to motivate payment (such as wage garnishments). Since such individuals would be unlikely to pay any portion of their debt in the absence of the amnesty program, it can increase the total amount collected from these individuals. In addition, when amnesty programs are offered rarely, those individuals who are able to pay will continue to do so.

However, offering two amnesty programs within such a short time frame could result in individuals expecting that such programs will be offered on a regular basis in the future. This could result in individuals who would have otherwise paid or taken steps to pay their debt choosing not to pay in order to wait for another amnesty program. If the state offers a future amnesty program, such individuals will only be required to pay a fraction of the debt they would have otherwise paid in full. Even if the state chooses not to authorize further amnesty programs, it could decrease the amount of revenue the state collects in future years since some of these individuals may end up never paying their debt.

POTF Expenditure Reductions Unrealistic

We find that it is unlikely that POST will be able to reduce its expenditures from the POTF to the extent assumed in the budget. This is because POST would not be able to eliminate the 37 positions necessary to achieve the expenditure reductions in the time frame assumed in the budget. The budget assumes that all 37 positions would be eliminated on July 1, 2015 (first day of the budget year). However, POST currently has only 10 vacant positions, meaning that the remaining staff reductions would likely require layoffs. Because the state's layoff process is lengthy, it will likely take POST several months or more to adjust staffing levels in line with the amount of funding provided in the budget, during which time it will continue to incur costs related to the eliminated positions. This would further compound issues with the solvency of the POTF in the budget year.

Proposal Does Not Address Other Beneficiaries of Court-Ordered Debt

The administration's proposal to begin addressing the long-term solvency of the other funds supported by the SPF by zero-base budgeting them is a step in the right direction. However, the SPF is only one of the various state and local funds that benefit from court-ordered debt revenue. Because many of these funds have seen a decline in such revenues in recent years, some are currently facing or nearing shortfalls as well. However, the Governor's proposal does not address the solvency of those other funds.

LAO Recommendations

In order to address the above concerns, we offer a series of recommendations. Specifically, we recommend that the Legislature: (1) reject the proposed traffic amnesty program, (2) make more balanced reductions in POTF expenditures than proposed by the Governor, (3) reduce expenditures from the CTF, (4) approve the proposed zero-base budgeting of all programs supported by the SPF, (5) consider comprehensively evaluating funds receiving court-ordered debt revenue, and (6) restructure the overall court-ordered debt collection process. Each recommendation is discussed in more detail below.

Reject Proposed Traffic Amnesty Program. As indicated above, we find that the administration's revenue estimates appear too high, will not address the long-term insolvency of the POTF and CTF, and may negatively impact the collection of courtordered debt in the future. Thus, we recommend the Legislature reject the Governor's proposed traffic amnesty program.

Restructure Proposed Changes to POTF Expenditures. We recommend that the Legislature restructure the Governor's proposal to reduce expenditures from the POTF by taking a more balanced approach, as follows:

- Reject Proposed Expenditure Increase. We recommend rejecting the proposed \$8.6 million increase in POTF expenditures. This would result in POST continuing to suspend certain training reimbursements (such as for overtime and travel), limiting the number of training courses provide through contracts, and postponing some workshops.
- Make Targeted Reductions. We
 recommend rejecting the proposed
 30 percent staffing reduction to POST.
 Instead, we recommend that the Legislature
 direct POST to implement some of the
 expenditure reduction options outlined in
 POST's February report. Specifically, we
 recommend further reducing the number
 of training courses provided through
 contracts and to reevaluate the training
 reimbursement structure. Due to the lower

level of workload POST will have as a result of these reductions, we also recommend that POST make targeted administrative reductions. For example, the Legislature could eliminate the 10 positions that are currently vacant as well as any positions that would no longer be needed following a reduction in the training expenditures described above. We recommend that POST provide the Legislature with an updated expenditure reduction plan as part of the Governor's May Revision.

Direct POST to Consider Fees. Finally, we recommend directing POST to evaluate whether it would make sense to charge fees for some of its services and provide a report to the Legislature no later than January 10, 2016 on its findings. Charging fees for some services would provide additional revenue to stabilize funding for POST and mitigate the need for greater reductions in future years in the event that POTF revenues continue to decline.

Reduce CTF Expenditures As discussed above, the amnesty program will not likely result in a sufficient amount of revenue to keep the CTF solvent in 2015-16. In order to bring expenditures from the CTF in line with revenues, we recommend that the Legislature direct BSCC to provide it with an expenditure reduction plan. Specifically, BSCC should provide the Legislature with its recommendations on how to (1) reduce expenditures on reimbursements and training for local correctional agencies and (2) make related administrative reductions as part of the May Revision. Similar to POST, we recommend that the Legislature require BSCC to evaluate whether charging fees for some of its training services could be appropriate. The BSCC should provide a report on its findings of such an evaluation to

the Legislature no later than January 10, 2016, as this will mitigate the need for greater reductions in future years in the event that CTF revenues continue to decline.

Approve Proposal to Zero-Base Programs Supported by the SPF. Given the declining revenues available to programs supported by the SPF, it is in the state's best interest to determine whether each program funded by the SPF is using its limited resources cost-effectively and aligned with state priorities. As such, we recommend the Legislature approve the Governor's proposal to zero-base budget the programs supported by the SPF. We also recommend that the Legislature require that the administration submit a report of its analysis with the Governor's January budget proposal for 2016-17, in order to allow for meaningful discussions during the next budget process. This analysis would help the Legislature ensure that SPF resources are used to support those programs or program activities it deems to be most important. In its examination of various program expenditures, the analysis could also help identify whether additional funds supported by the SPF will be facing insolvency in the near future.

Consider Comprehensive Evaluation of Funds Receiving Court-Ordered Debt Revenue. The Governor's proposal raises a much larger issue regarding the decline in court-ordered debt in recent years and its impact on various state and local funds that benefit from such revenue. Accordingly, the Legislature may want to consider a more comprehensive evaluation of how court-ordered debt revenue should be used and distributed. For example, the Legislature may decide that certain state or local programs have greater need than others or that certain programs or specific program activities should no longer be funded.

Restructure Court-Ordered Debt Collection Process. Given the decline in fine and fee revenue

deposited in various state and local funds and the large outstanding balance of court-ordered debt, we recommend that the Legislature restructure the existing court-ordered debt collection process by implementing the recommendations outlined in our November 2014 report, Restructuring the Court-Ordered Debt Collection Process. In the report, we identified a number of weaknesses with the existing process, including a lack of clear fiscal incentives for programs to collect debt in a cost-effective manner or to maximize the total amount of debt collected. To address these weaknesses, we provided a number of recommendations-including a new incentive model that would likely increase the amount of debt collected, while ensuring such debt was collected in a cost-effective manner. This would leave more money available for distribution to support state and local programs.

City Law Enforcement Grants

Background. Providing police services is one of the primary functions of local governments. In 2011-12, the most recent year of data available, cities spent a total of about \$9.5 billion statewide to provide police services to California's 482 cities. Most of these funds come from local sources, such as local taxes and fees.

As part of the 2012-13 budget, the Governor proposed and the Legislature approved a three-year grant program (from 2012-13 through 2014-15) to provide state General Fund support to city law enforcement, primarily police. At the time the funding was proposed, the administration indicated that the intent was to partially offset budget reductions that city law enforcement departments were facing due to the recession. The funds were initially approved at \$24 million each year, then were increased to \$27.5 million in 2013-14, and again to \$40 million in 2014-15. *Governor's Proposal.* The Governor's budget proposes to extend the city law enforcement grant program for one additional year beyond the authorization approved by the Legislature. Specifically, the budget provides \$40 million from the General Fund to support the program in 2015-16. The funds would be provided to city law enforcement under the same allocation formula as in prior years, which is based on a distribution of funds recommended by the California Police Chiefs Association. Under the Governor's proposal, departments could use the funds for any purpose.

Proposal Lacks Sufficient Justification. The Governor's proposal to provide \$40 million to extend the police grants for an additional year lacks justification for the following reasons:

• Need To Address Recession-Era Cuts Unclear. The Legislature authorized a three-year program as a stopgap measure to help city law enforcement address budget cuts resulting from the recession. However, the recession ended five years ago and in that time local revenues appear to have recovered to pre-recession levels. It is unclear how many additional years past the end of the recession the Governor thinks such funding is appropriate.

Funds Unlikely to Make Significant Impact. The funding proposed is only a small fraction of total city police budgets and is unlikely to have a significant effect on the level of service provided by city law enforcement.

LAO Recommendation. In view of the above, we recommend that the Legislature reject the Governor's proposal to provide \$40 million in city law enforcement grants in 2015-16.

DEPARTMENT OF JUSTICE

Under the direction of the Attorney General, the Department of Justice (DOJ) provides legal services to state and local entities, brings lawsuits to enforce public rights, and carries out various law enforcement activities. The DOJ also collects criminal justice statistics from local authorities; manages the statewide criminal history database; conducts background checks required for employment, licensing, and other purposes; and prepares titles and summaries for measures proposed through the state's initiative process. The Governor's budget proposes a total of \$793 million to support DOJ in 2015-16, which is roughly the same amount provided in 2014-15. Of the total amount proposed, \$201 million is from the General Fund.

Initiatives Workload

Background

The California Constitution authorizes individuals to place measures to amend statute or the Constitution before the voters after collecting and submitting a specified number of qualified signatures to the Secretary of State. Prior to the circulation of a measure for signatures, the Attorney General is required to prepare a title and summary for the proposed measure, which is a description of the major changes proposed and the estimated fiscal impact that the measure will have on state and local governments. State law specifies the process by which the title and summary must be prepared. Prior to January 2015, the Legislative Analyst and the Department of Finance (DOF) were required to prepare the fiscal estimate within 25 working days from the day the final version of a proposed initiative was received by the Attorney General. The Attorney General would then have 15 days upon receipt of the fiscal estimate to submit the completed title and summary to the Secretary of State. Any substantive changes to the proposed measure by its authors would restart the statutorily mandated time frames. This could result in the Legislative Analyst and DOF creating an additional fiscal estimate and the Attorney General creating an additional title and summary for the amended measure.

Chapter 697, Statutes of 2014 (SB 1253, Steinberg), made various changes to the above process that went into effect January 2015. Specifically, the legislation:

- Requires the Legislative Analyst and DOF to prepare the fiscal estimate within 50 days (rather than 25 working days) from the day the proposed initiative is first received by the Attorney General. (The Attorney General still has 15 days from receipt of the fiscal estimate to submit the title and summary to the Secretary of State.)
- Requires the Attorney General to initiate a 30-day public comment period once the authors of the measure request a title and summary. Public comments are submitted through the Attorney General's website and provided to the authors, but are not publicly displayed during the review period. However, these comments are deemed to be public records eligible to be viewed upon request under the process outlined in the California Public Records Act.

• Permits the authors of the measure to submit germane amendments to their measure within 35 days of filing the measure without having the statutorily mandated time frames restarted.

Governor's Proposal

The Governor's budget for 2015-16 proposes a \$720,000 General Fund augmentation and 4 positions for DOJ to address increased workload from the implementation of Chapter 697. The proposed positions include (1) two Deputy Attorney Generals and one Legal Secretary to address increased workload related to the preparation of the title and summary and (2) one Associate Governmental Program Analyst (AGPA) to support DOJ's new public comment responsibilities.

LAO Assessment

New Public Comment Process Will Increase Workload. As indicated above, Chapter 697 requires DOJ to process and make available upon request public comments on a proposed initiative. Based on our analysis, we find that the department will need some additional resources to carry out these additional responsibilities. For example, DOJ will need staff to process comments and provide them to the authors of the measure.

Not Clear How Other Requirements Will Impact Workload. At this time, it is uncertain how the other changes in Chapter 697 will impact the department's workload, as it would depend in large part on how authors of proposed initiative measures react to the changes. In some cases, workload will decrease—for example, if authors choose to amend already submitted measures rather than separately filing new measures thereby reducing the total number of title and summaries that DOJ is required to prepare.

In other cases, the department's workload could increase—for example, if many amendments

are filed by the authors of proposed measures. This is because DOJ would need to determine whether such amendments are germane to the originally proposed measure as required by Chapter 697. The net impact on the department is unknown and could vary year to year—similar to DOJ's existing initiative workload. For example, DOJ received 100 initiatives requiring 4,400 hours of work in 2011-12 and 18 initiatives requiring 3,500 hours of work in 2012-13. In view of the above uncertainties on how Chapter 697 will impact DOJ's workload, we find that it is premature at this time to provide the additional resources requested.

Given our office's responsibility to prepare a fiscal impact analysis for each proposed initiative, Chapter 697 will also impact our workload in the coming years. This is because the legislation shortens the amount of time that we have to prepare our analysis (compared to prior law). However, it is also difficult for us at this time to determine how the above changes will impact our workload. Accordingly, we are not requesting additional resources at this time and will manage within our existing resources.

LAO Recommendation

In view of the above, we recommend that the Legislature approve \$114,000 from the General Fund and the AGPA position to support DOJ's new responsibilities related to public comment. However, we do not recommend approving the remaining resources at this time. Providing the remaining resources is premature given the uncertainty about how Chapter 697 will actually impact DOJ workload. The DOJ should be able to manage within its existing resources until the effects of Chapter 697 become clear. To the extent that workload actually increases in the future, the department could submit a budget request for additional resources at that time for the Legislature to consider.

SUMMARY OF LAO RECOMMENDATIONS

Issue	Governor's Proposal	LAO Recommendation
California Department of C	corrections and Rehabilitation (CDCR)	
Adult prison and parole populations	Increase of \$58.5 million (primarily General Fund) for various adjustments associated with prison and parole caseload changes.	Do not approve the proposed level of contract bed funding until CDCR provides additional justification. Withhold recommendation on remaining portions of request until May Revise. Direct CDCR to provide long-term population projections.
Americans with Disabilities Act (ADA) improvements	Increase of \$19 million (General Fund) for construction of ADA improvements at 14 prisons.	Withhold action until CDCR provides additional details about the proposed projects and their costs.
California Health Care Facility (CHCF) staffing	Increase of \$76.4 million (General Fund) and 714.7 positions for increased clinical staffing at CHCF.	Approve \$52 million and 515 positions on an ongoing basis and \$24 million and 200 positions on a one-year, limited-term basis. Direct the Receiver to contract for an updated clinical staffing analysis for CHCF.
Valley Fever testing	Increase of \$5.4 million (General Fund) in 2014-15 for testing of 90,000 inmates for Valley Fever.	Direct the Receiver to report at budget hearings on how future savings from a reduction in the number of inmates with Valley Fever will be accounted for.
Quality management expansion	Increase of \$4.9 million (General Fund) and 30 positions for the Receiver's quality management unit.	Reject the Governor's proposal given that the quality management section was found to be unnecessarily large and is already larger than the community standard.
Judicial Branch		
Trial court funding augmentation	Increase of \$109.9 million (General Fund) to support trial court operations.	Approve proposal. Define legislative priorities for proposed augmentation. Establish a comprehensive trial court assessment program.
Improvement and Modernization Fund (IMF) modifications	Terminate a \$20 million annual transfer from IMF to trial court operations and shift \$6.3 million in costs for supporting a civil case management system to the IMF.	Increase legislative control over IMF expenditures. Reduce annual transfers out of the IMF by \$13.7 million. Withhold action on shift of case management system costs until Legislature decides how to better control IMF expenditures.
Judicial branch rent increases	Increase of \$934,000 (General Fund) to cover rental increases for statewide judicial entities and treat future increases as workload adjustments.	Approve proposal. Also approve statutory language requiring the judicial branch to follow the same lease notification requirements currently required of the Department of General Services.
Local Public Safety		
Traffic amnesty program	Authorize an 18-month traffic amnesty program to provide \$9.9 million in revenue for the Peace Officers' Training Fund (POTF) and \$2.1 million in revenue for the Corrections Training Fund (CTF) to keep these funds solvent.	Reject proposal given unrealistic revenue estimates and potential negative impact on future collections.
Restructure POTF expenditures	Increase of \$8.6 million (POTF) for Commission on Peace Officer Standards and Training (POST) to provide reimbursements and training for local law enforcement. Decrease of \$5.3 million (POTF) and 37 positions for POST administrative functions.	Reject proposals. Direct POST to provide a more targeted alternative expenditure reduction plan and to consider charging fees for some of its services.
		(Continued)

Issue	Governor's Proposal	LAO Recommendation
Local Public Safety (Conti	inued)	
CTF expenditures	No proposal.	Direct Board of State and Community Corrections to provide an expenditure reduction plan and to consider charging fees for some of its services.
Zero-base budget certain funds	Zero-base budget funds, including POTF and CTF, supported by the State Penalty Fund.	Approve proposal. Consider a comprehensive evaluation of how all court-ordered debt revenue should be used and distributed. Restructure court- ordered debt collection process to improve debt collection.
City police grants	Increase of \$40 million (General Fund) to provide grants to local law enforcement to backfill for recession-era cuts.	Reject the proposal given that the recession ended more than five years ago, local revenues have recovered and the funds are unlikely to make a significant impact.
Department of Justice		
Initiatives workload	Increase of \$720,000 (General Fund) and 4 positions to address increased workload from new legislative requirements related to initiative measures.	Approve one position to address new workload related to public comment. Reject remaining request at this time as it is premature.

Contact Information

Aaron Edwards	Prisons and Parole	319-8351	Aaron.Edwards@lao.ca.gov
Sarah Larson	Inmate Health Care	319-8306	Sarah.Larson@lao.ca.gov
Anita Lee	Courts Fine and Fee Collections Department of Justice	319-8321	Anita.Lee@lao.ca.gov
Jessica Peters	Local Public Safety	319-8363	Jessica.Peters@lao.ca.gov

LAO Publications —

This report was reviewed by Drew Soderborg. The Legislative Analyst's Office (LAO) is a nonpartisan office that provides fiscal and policy information and advice to the Legislature.

To request publications call (916) 445-4656. This report and others, as well as an e-mail subscription service, are available on the LAO's website at www.lao.ca.gov. The LAO is located at 925 L Street, Suite 1000, Sacramento, CA 95814.