

Proposition 98 Overview

LEGISLATIVE ANALYST'S OFFICE

Presented to:

Senate Budget and Fiscal Review
Subcommittee No. 1 on Education
Hon. Jack Scott, Chair



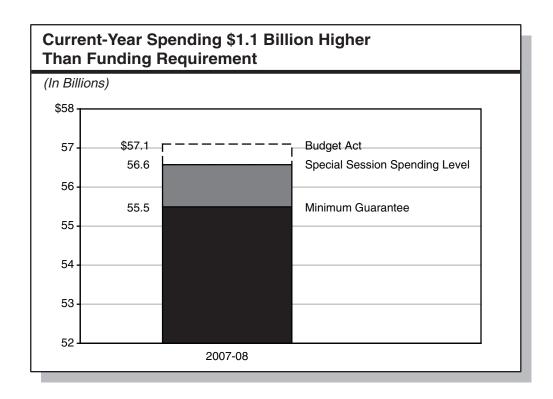


Update on Current-Year Budget



The special session package reduced spending that counts toward the Proposition 98 minimum guarantee by \$507 million.

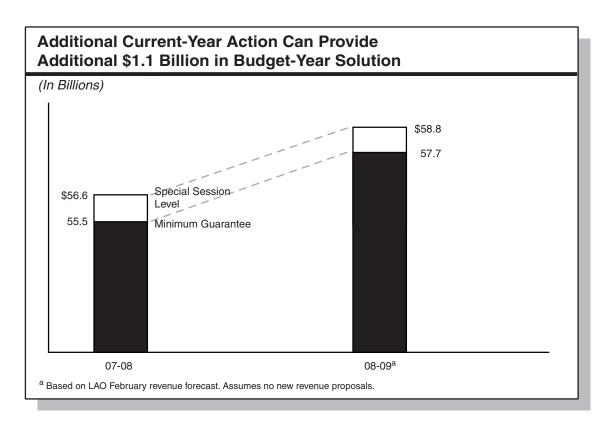
- The bulk of the adjustment (almost \$300 million) used unspent funds from prior years to support current-year operations.
- The remainder of the adjustment (slightly more than \$200 million) reduced current-year funds not needed to support current-year operations.





Additional Action in Current Year Would Yield Several Benefits

- We continue to recommend reducing current-year Proposition 98 spending all the way down to the minimum guarantee.
- This approach:
 - Offers additional budget solution in 2007-08 and 2008-09.
 - Improves out-year budget situation.
 - Does not affect current school operations.





Several Current-Year Options Remain Viable

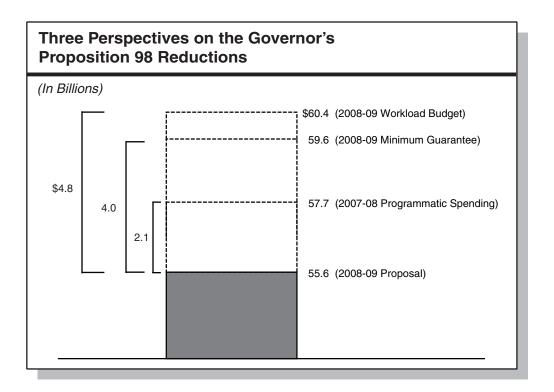


Several current-year options remain viable for reducing ongoing Proposition 98 spending without affecting the amount of funding going to schools:

- Identify additional unspent funds from prior years/current year.
- Use Public Transportation Account monies to fund Home-to-School transportation.
- Attribute any remaining funding above the minimum guarantee as "settle-up."



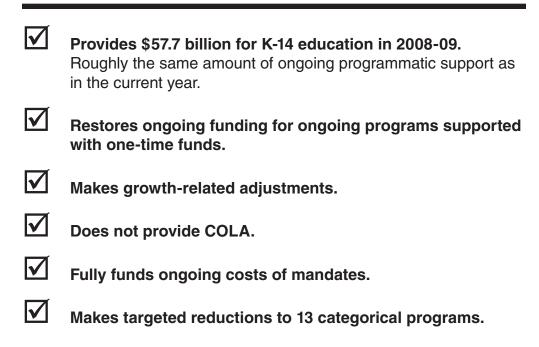
Governor's Budget Reduces Funding for K-14 Education



- Compared to Current-Year Programmatic Spending: \$2.1 billion less than what schools are currently spending on programs.
- Compared to Minimum Guarantee: \$4 billion less than what schools would receive if minimum guarantee were met.
- Compared to Workload Budget: \$4.8 billion less than full funding for current programs plus a 4.9 percent cost-of-living adjustment (COLA).



LAO's Alternative Proposition 98 Budget





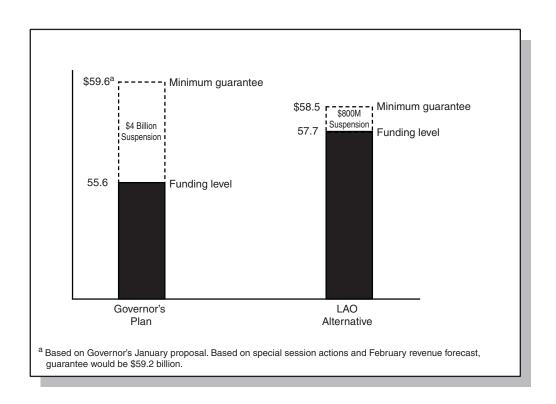
Alternative Achieves Savings Through Targeted Reductions

- Suspends Quality Education Investment Act (savings of \$450 million). To ramp up the program while at the same time cutting existing core programs would be counterproductive.
- Reduces or eliminates funding for 12 other K-14 programs (savings of \$179 million).
 - Eliminates programs that are poorly structured, duplicative, noncore, or experiencing significant declines in participation.
 - Identifies programs that routinely spend less than budgeted and realigns the budgeted funding level with the expected spending level.

Recommended Categorical Program Reductions for 2008-09		
(In Millions)		
Program	Amount	Rationale
Physical Education Incentive Grants Adult education Economic Impact Aid Year Round Schools School safety competitive grants Home-to-School Transportation Targeted Instructional Improvement High Priority Schools (corrective action) Alternative certification/intern National Board certification Paraprofessional teacher training CCC economic development	\$41.8 30.0 25.0 19.0 18.1 11.0 10.0 6.0 3.0 2.0 1.8 11.0	Poorly structured Growth adjustment Technical realignment Reduced participation Duplicative Technical realignment Technical realignment Duplicative Technical realignment Technical realignment Technical realignment Technical realignment
Total K-14 Reductions	\$178.7	_Noncore program



Alternative's Funding Level Substantially Higher Than Governor's Level



V

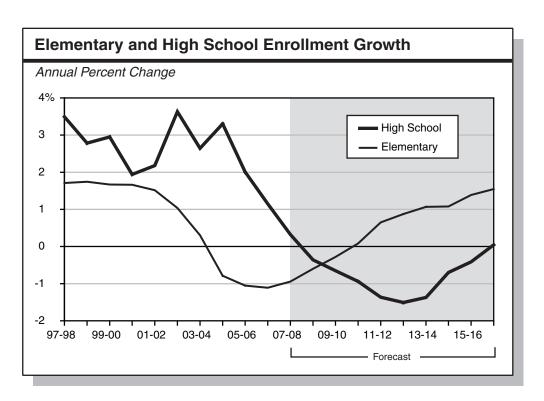
Our Alternative Proposition 98 Budget:

- Provides \$2.1 billion more than the Governor's plan.
- Requires a smaller suspension amount (\$800 million compared to \$4 billion).
- Does not affect state's long-term funding commitment to K-14 education.



Trends in K-12 Enrollment

- K-12 Enrollment on the Decline. K-12 enrollment projected to decline in 2008-09 for fourth consecutive year—dropping by 0.5 percent.
- Declines in Elementary Enrollment Precede Declines in High School. Elementary enrollment began declining in 2003-04 whereas high school enrollment is projected to decline beginning in 2008-09.
 - Statewide Trends Mask Regional Differences. Significant variation expected to occur across counties.





Trends in Per-Pupil Funding

- Governor's Proposition 98 proposal provides \$8,368 per average daily attendance (ADA) in 2008-09, a decrease of \$123 from revised current-year spending.
- Including funding from all sources, the Governor's proposal would provide \$11,626 per ADA in 2008-09, a decrease of \$336 from revised 2007-08 levels.
- Adjusting for inflation, per-pupil funding has been relatively flat over the past several years.

